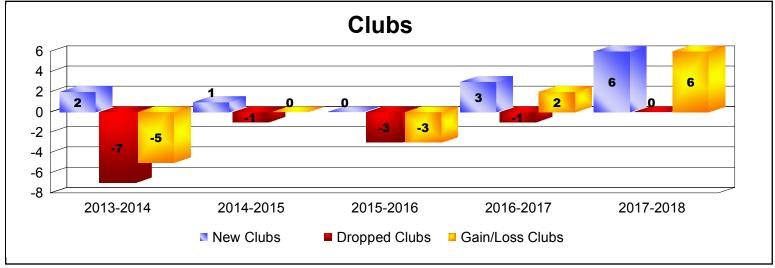
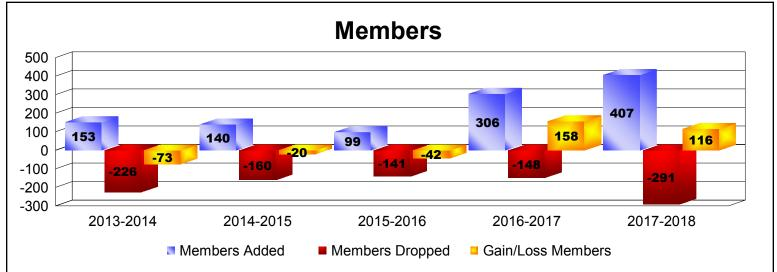
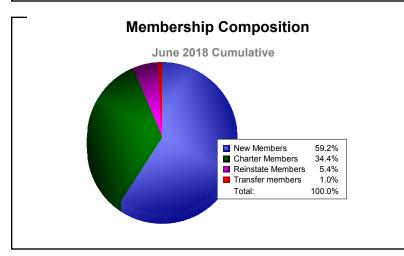
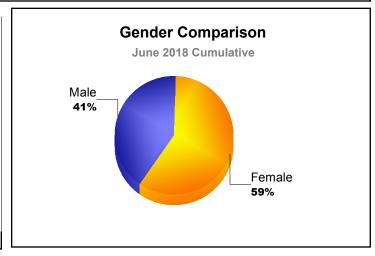
District O 1 As of June 2018 Cumulative

Year	New Clubs	Dropped Clubs	Gain/ Loss Clubs	New Members	Charter Members	Reinstate Members	Transfer Members	Total Member Added	Total Members Dropped	Gain/ Loss Members
2013-2014	2	-7	-5	105	45	3	0	153	-226	-73
2014-2015	1	-1	0	85	26	28	1	140	-160	-20
2015-2016	0	-3	-3	96	0	2	1	99	-141	-42
2016-2017	3	-1	2	213	86	4	3	306	-148	158
2017-2018	6	0	6	241	140	22	4	407	-291	116
Average	2	-2	0	148	59	12	2	221	-193	28









MBR0065 Page 1 of 1 8/27/2018 9:27:49AM